

## Accops VDI Access Guide

Last Updated: 05 OCT 2018

The information contained in this document represents the current view of Accops Systems Private Limited. on the issues discussed as of the date of publication. Because Accops Systems Private Limited. must respond to changing market conditions, it should not be interpreted to be a commitment on the part of Accops Systems Private Limited., and Accops Systems Private Limited. cannot guarantee the accuracy of any information presented after the date of publication.

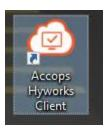
This white paper is for informational purposes only. ACCOPS SYSTEM PRIVATE LIMITED. MAKES NO WARRANTIES, EXPRESS OR IMPLIED, IN THIS DOCUMENT.

Complying with all applicable copyright laws is the responsibility of the user. Without limiting the rights under copyright, no part of this document may be reproduced, stored in or introduced into a retrieval system, or transmitted in any form or by any means (electronic, mechanical, photocopying, recording or otherwise) or for any purpose, without the express written permission of Accops Systems Private Limited.

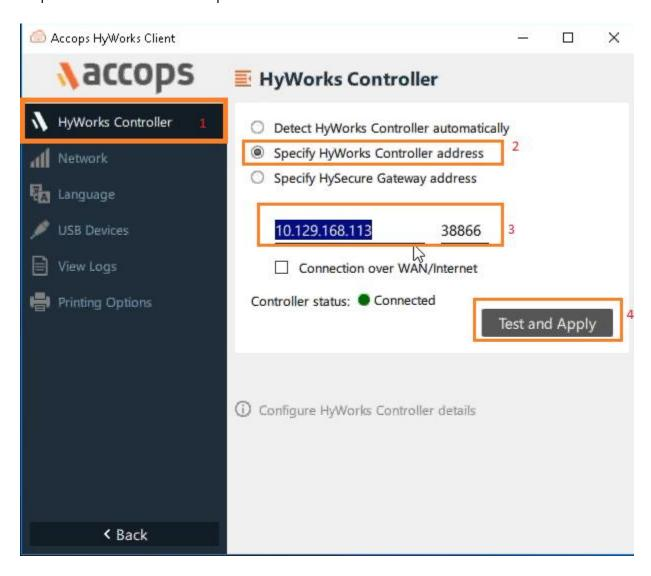
Contact Accops Systems Private Limited.

Email: <u>info@accops.com</u> Call: +91 9595 277 001

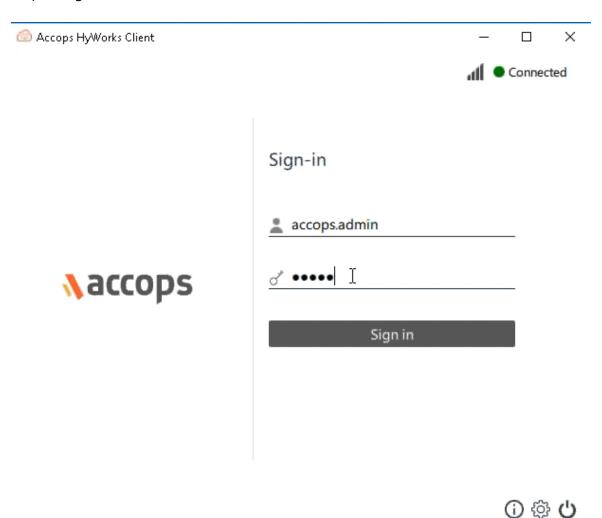
Step 1: Please launch Accops HyWorks Client.



Step 2: Connect Client to Accops controller.



Step 3: Login with Domain Credentials.



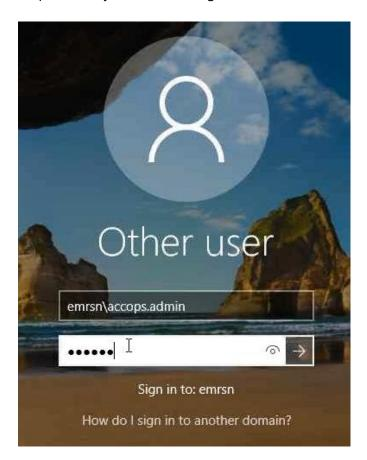
Step 4: After successful login, if single VDI is assigned to user. It will be launched automatically.



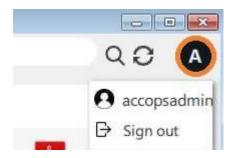
Step 5: Select OK.

## WARNING This information system is the property of the Emerson Innovation Center-Pune and is to be used for the conduct of Emerson business. You are legally responsible for your activities pursuant to Information Security policies of Emerson. By continuing you agree to abide by all established Emerson Information security policies and local laws.

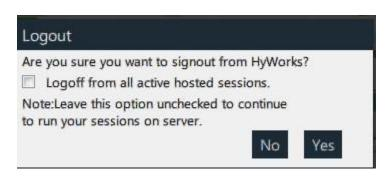
Step 6: Enter your Domain Login Details.



Step 7; Disconnect Your VDI and Logout from Client Please select the below option and select logout.



Step 7: To completely logout from VDI/SHD Session Please select the check box.



## **About Accops**

Accops Systems Private Limited. under "Accops" brand is a globally leading developer and provider of Enterprise Mobility solutions involving Application and Desktop Virtualization, Secure Remote Access and Privilege Access Management solutions.

Accops' s software and hardware products enable businesses to efficiently virtualize, secure and deliver business applications, corporate workspace and network services to their employees, partners, vendors, home users and mobile users, enabling instance access from anywhere using any device.



Accops, HyWorks, HyDesk, HyID, HyLite, HySecure and HyAssist are registered trademarks of Accops Systems Private Limited. Other names may be trademarks of their respective owners. Accops System has the right to change, modify, transfer or otherwise revise the publication without notice.

Tel: India +91 9595 277 001 | Europe +49 341 3315 78 30 Email: <a href="mailto:sales@accops.com">sales@accops.com</a> | Web: www.accops.com Copyright © 2017, Accops Systems Private Limited. All Rights Reserved.